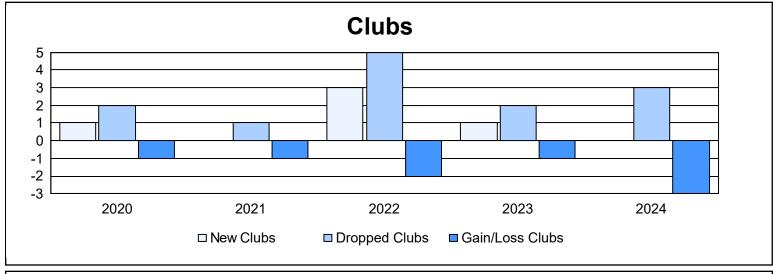
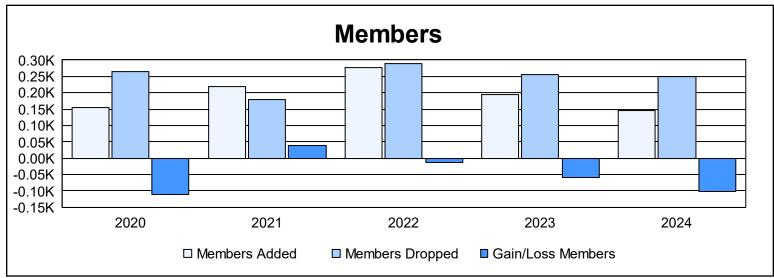
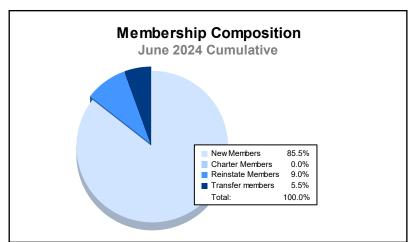
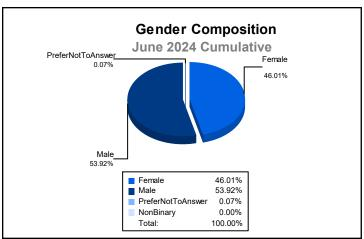
District 50 As of June 2024 Cumulative

Year	New Clubs	Dropped Clubs	Gain/ Loss Clubs	New Members	Charter Members	Reinstate Members	Transfer Members	Total Member Added	Total Members Dropped	Gain/ Loss Members
2019-2020	1	2	-1	108	19	20	8	155	266	-111
2020-2021	0	1	-1	184	2	18	14	218	179	39
2021-2022	3	5	-2	173	73	10	21	277	289	-12
2022-2023	1	2	-1	140	23	22	11	196	255	-59
2023-2024	0	3	-3	124	0	13	8	145	248	-103
Average	1	3	-2	146	23	17	12	198	247	-49









MBR0065 Page 2 of 2 11/12/2024 2:08:00PM