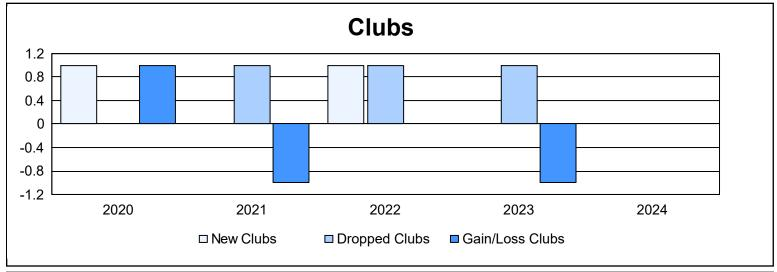
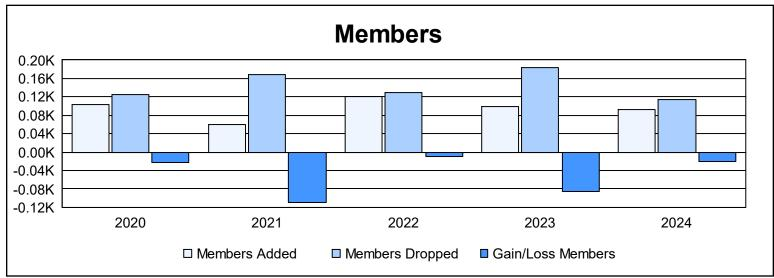
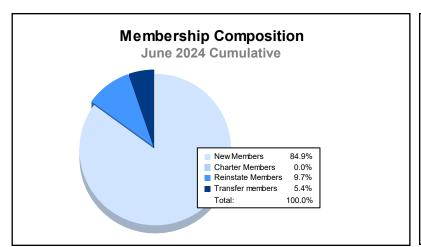
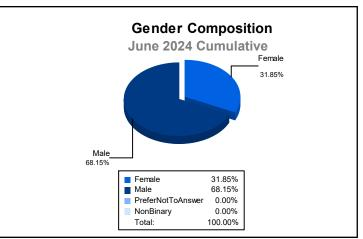
District 9 EC As of June 2024 Cumulative

Year	New Clubs	Dropped Clubs	Gain/ Loss Clubs	New Members	Charter Members	Reinstate Members	Transfer Members	Total Member Added	Total Members Dropped	Gain/ Loss Members
2019-2020	1	0	1	79	21	0	3	103	126	-23
2020-2021	0	1	-1	46	2	8	3	59	168	-109
2021-2022	1	1	0	92	21	5	3	121	130	-9
2022-2023	0	1	-1	84	0	7	7	98	183	-85
2023-2024	0	0	0	79	0	9	5	93	114	-21
Average	0	1	0	76	9	6	4	95	144	-49









MBR0065 Page 2 of 2 11/12/2024 2:10:37PM