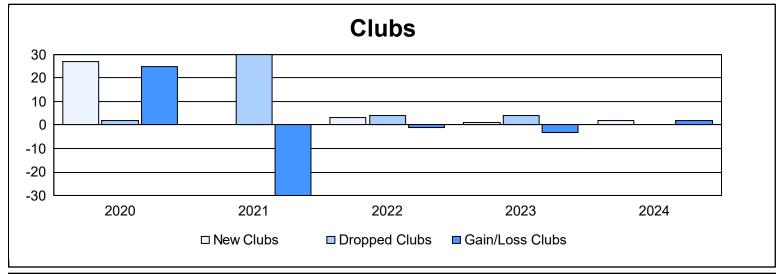
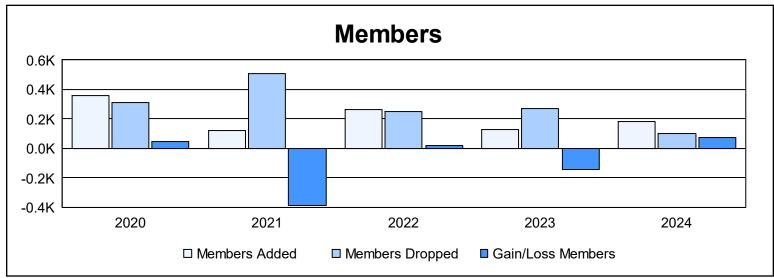
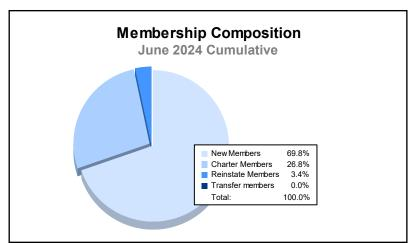
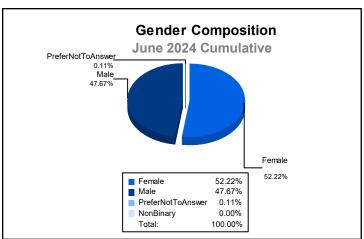
District B 5 As of June 2024 Cumulative

| Year | New Clubs | Dropped Clubs | Gain/ Loss Clubs | New Members | Charter Members | Reinstate Members | Transfer Members | Total Member Added | Total Members Dropped | Gain/ Loss Members |
|-----------|--------------|------------------|------------------------|----------------|--------------------|----------------------|---------------------|--------------------------|-----------------------------|--------------------------|
| 2019-2020 | 27 | 2 | 25 | 118 | 233 | 10 | 0 | 361 | 311 | 50 |
| 2020-2021 | 0 | 30 | -30 | 101 | 8 | 4 | 7 | 120 | 506 | -386 |
| 2021-2022 | 3 | 4 | -1 | 164 | 78 | 21 | 3 | 266 | 248 | 18 |
| 2022-2023 | 1 | 4 | -3 | 89 | 22 | 8 | 6 | 125 | 271 | -146 |
| 2023-2024 | 2 | 0 | 2 | 125 | 48 | 6 | 0 | 179 | 102 | 77 |
| Average | 7 | 8 | -1 | 119 | 78 | 10 | 3 | 210 | 288 | -77 |









MBR0065 Page 2 of 2 11/12/2024 2:08:47PM