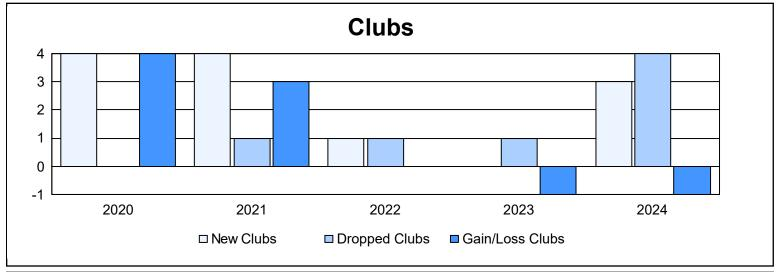
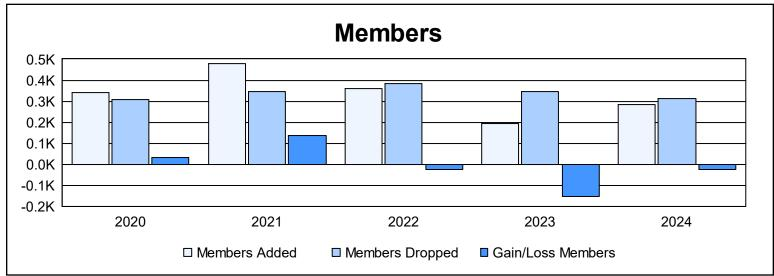
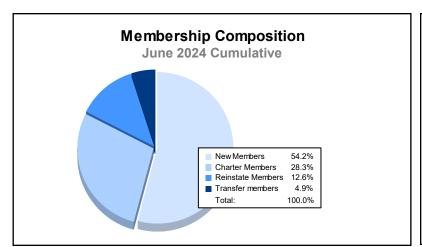
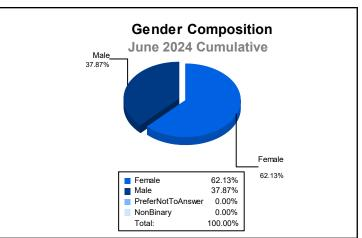
District D 4 As of June 2024 Cumulative

Year	New Clubs	Dropped Clubs	Gain/ Loss Clubs	New Members	Charter Members	Reinstate Members	Transfer Members	Total Member Added	Total Members Dropped	Gain/ Loss Members
2019-2020	4	0	4	189	133	15	4	341	307	34
2020-2021	4	1	3	336	128	12	3	479	344	135
2021-2022	1	1	0	288	47	20	5	360	384	-24
2022-2023	0	1	-1	172	5	9	6	192	344	-152
2023-2024	3	4	-1	155	81	36	14	286	311	-25
Average	2	1	1	228	79	18	6	332	338	-6









MBR0065 Page 2 of 2 11/12/2024 2:08:23PM