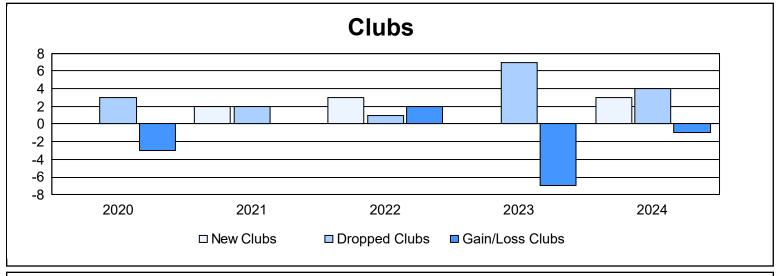
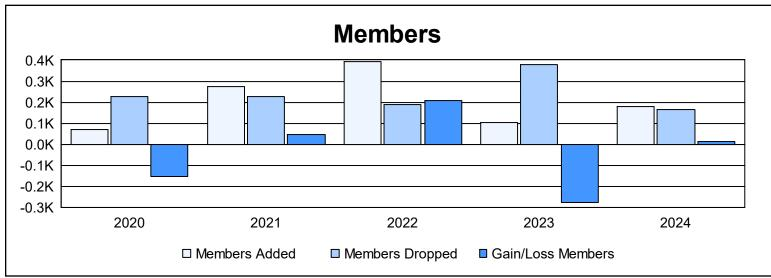
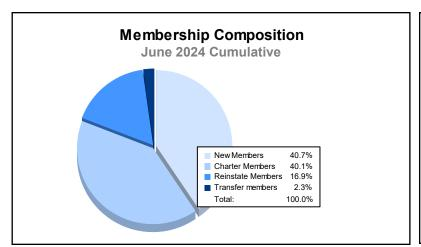
District F 2

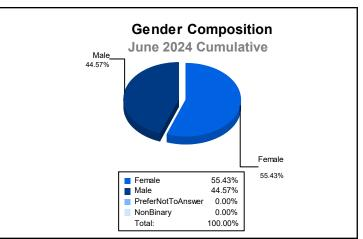
As of June 2024 Cumulative

Year	New Clubs	Dropped Clubs	Gain/ Loss Clubs	New Members	Charter Members	Reinstate Members	Transfer Members	Total Member Added	Total Members Dropped	Gain/ Loss Members
2019-2020	0	3	-3	52	0	15	5	72	227	-155
2020-2021	2	2	0	183	51	38	3	275	228	47
2021-2022	3	1	2	173	178	39	5	395	187	208
2022-2023	0	7	-7	94	3	3	3	103	379	-276
2023-2024	3	4	-1	72	71	30	4	177	166	11
Average	2	3	-2	115	61	25	4	204	237	-33









MBR0065 Page 2 of 2 11/12/2024 2:08:25PM