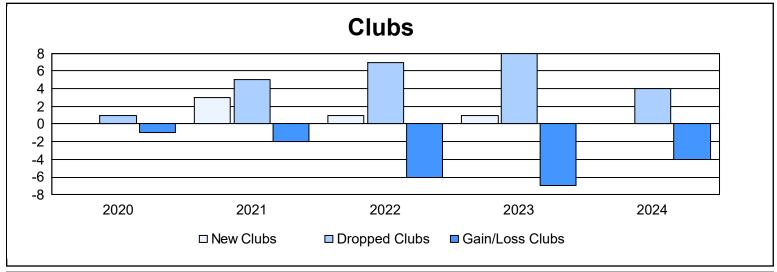
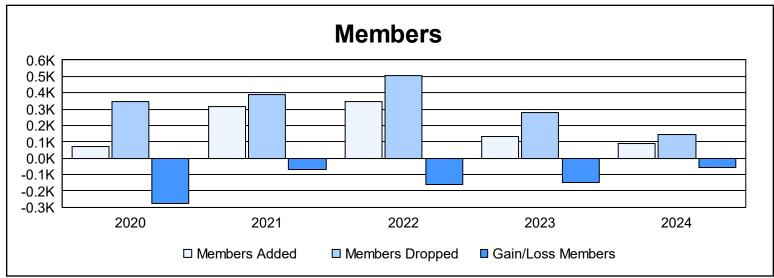
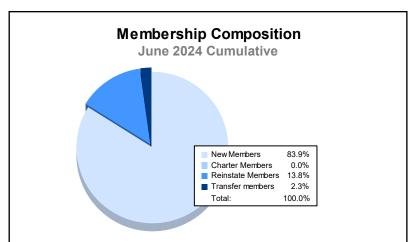
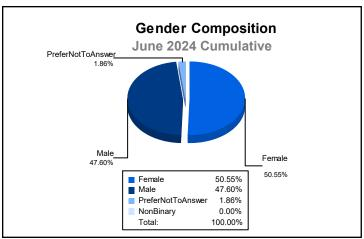
District LA 4 As of June 2024 Cumulative

Year	New Clubs	Dropped Clubs	Gain/ Loss Clubs	New Members	Charter Members	Reinstate Members	Transfer Members	Total Member Added	Total Members Dropped	Gain/ Loss Members
2019-2020	0	1	-1	44	18	5	5	72	346	-274
2020-2021	3	5	-2	220	68	20	8	316	388	-72
2021-2022	1	7	-6	180	56	104	5	345	507	-162
2022-2023	1	8	-7	90	21	11	9	131	277	-146
2023-2024	0	4	-4	73	0	12	2	87	143	-56
Average	1	5	-4	121	33	30	6	190	332	-142









MBR0065 Page 2 of 2 11/12/2024 2:08:11PM