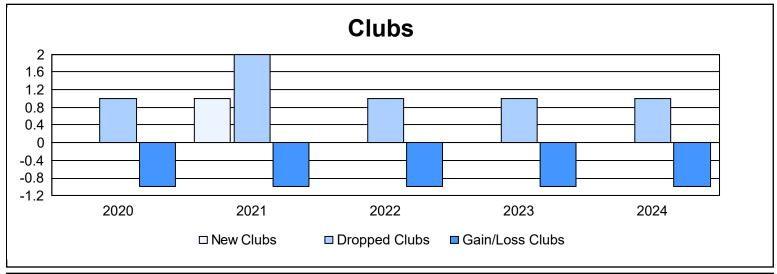
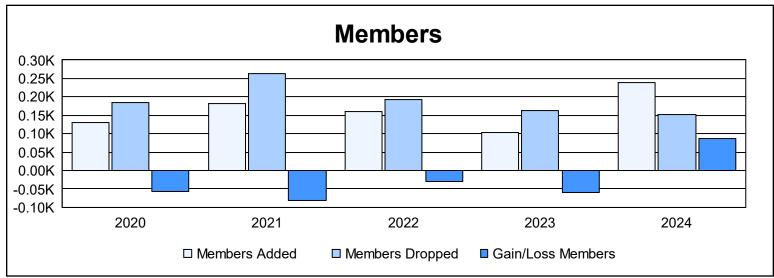
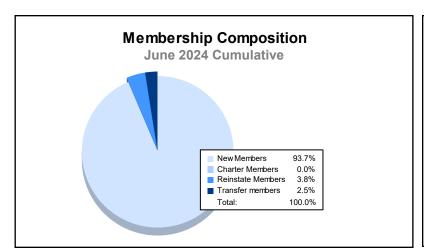
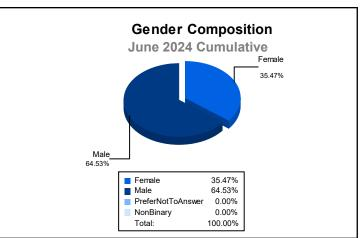
District LB 3 As of June 2024 Cumulative

Year	New Clubs	Dropped Clubs	Gain/ Loss Clubs	New Members	Charter Members	Reinstate Members	Transfer Members	Total Member Added	Total Members Dropped	Gain/ Loss Members
2019-2020	0	1	-1	121	3	2	3	129	185	-56
2020-2021	1	2	-1	97	33	52	0	182	263	-81
2021-2022	0	1	-1	116	7	35	3	161	192	-31
2022-2023	0	1	-1	93	0	6	4	103	163	-60
2023-2024	0	1	-1	223	0	9	6	238	152	86
Average	0	1	-1	130	9	21	3	163	191	-28









MBR0065 Page 2 of 2 11/12/2024 2:07:58PM