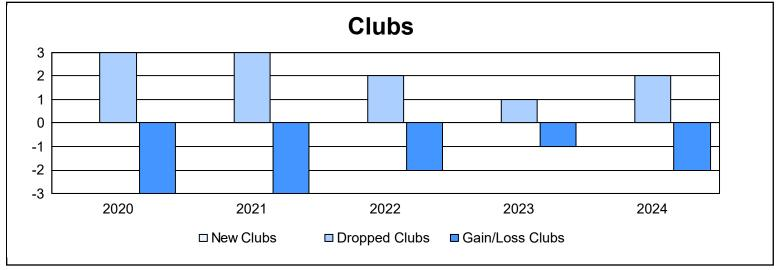
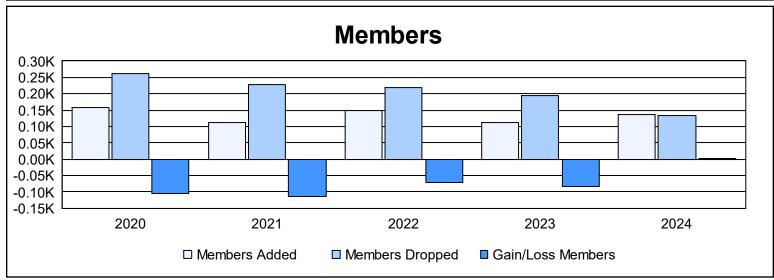
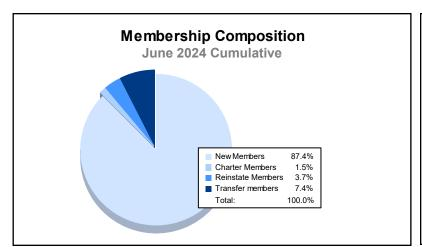
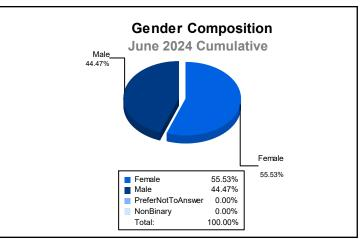
District LD 3 As of June 2024 Cumulative

Year	New Clubs	Dropped Clubs	Gain/ Loss Clubs	New Members	Charter Members	Reinstate Members	Transfer Members	Total Member Added	Total Members Dropped	Gain/ Loss Members
2019-2020	0	3	-3	145	0	3	9	157	261	-104
2020-2021	0	3	-3	97	1	12	2	112	227	-115
2021-2022	0	2	-2	131	0	10	7	148	220	-72
2022-2023	0	1	-1	95	1	11	4	111	195	-84
2023-2024	0	2	-2	118	2	5	10	135	134	1
Average	0	2	-2	117	1	8	6	133	207	-75









MBR0065 Page 2 of 2 11/12/2024 2:08:20PM