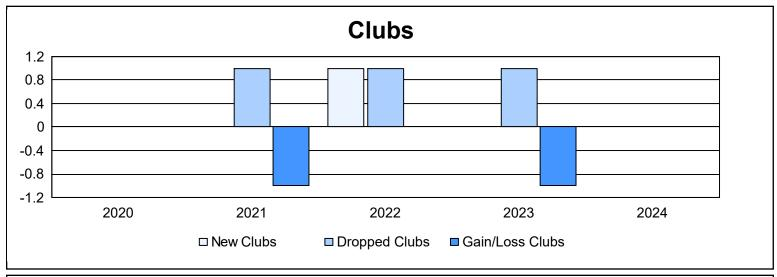
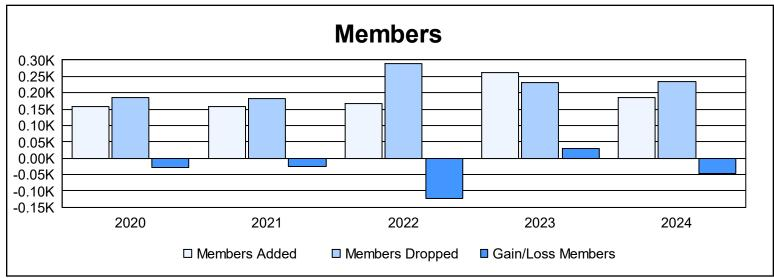
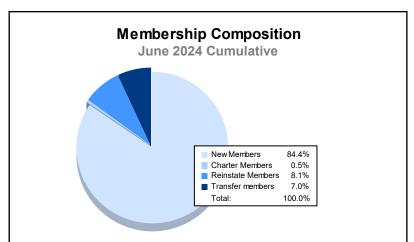
District N 2

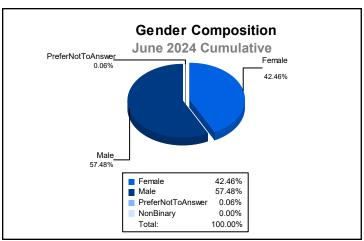
As of June 2024 Cumulative

Year	New Clubs	Dropped Clubs	Gain/ Loss Clubs	New Members	Charter Members	Reinstate Members	Transfer Members	Total Member Added	Total Members Dropped	Gain/ Loss Members
2019-2020	0	0	0	149	0	3	7	159	186	-27
2020-2021	0	1	-1	144	1	4	8	157	183	-26
2021-2022	1	1	0	114	24	11	17	166	288	-122
2022-2023	0	1	-1	239	3	7	12	261	230	31
2023-2024	0	0	0	157	1	15	13	186	234	-48
Average	0	1	0	161	6	8	11	186	224	-38









MBR0065 Page 2 of 2 11/12/2024 2:09:38PM