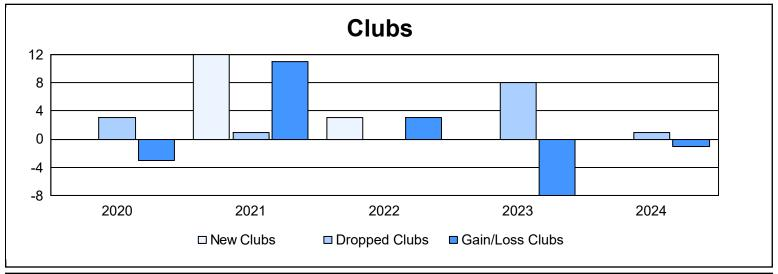
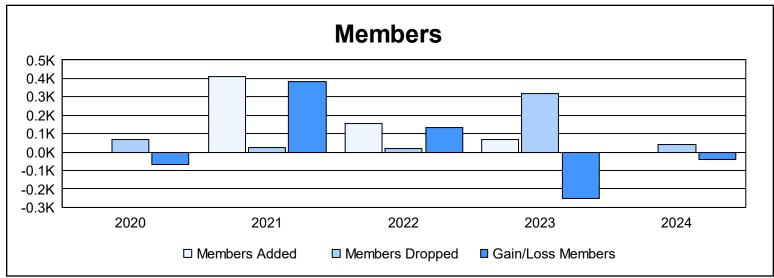

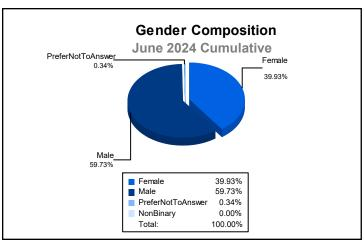
District P As of June 2024 Cumulative

Year	New Clubs	Dropped Clubs	Gain/ Loss Clubs	New Members	Charter Members	Reinstate Members	Transfer Members	Total Member Added	Total Members Dropped	Gain/ Loss Members
2019-2020	0	3	-3	0	0	0	0	0	70	-70
2020-2021	12	1	11	22	336	54	0	412	27	385
2021-2022	3	0	3	57	91	7	2	157	22	135
2022-2023	0	8	-8	13	48	7	0	68	319	-251
2023-2024	0	1	-1	0	0	0	0	0	42	-42
Average	3	3	0	18	95	14	0	127	96	31









MBR0065 Page 2 of 2 11/12/2024 2:08:28PM