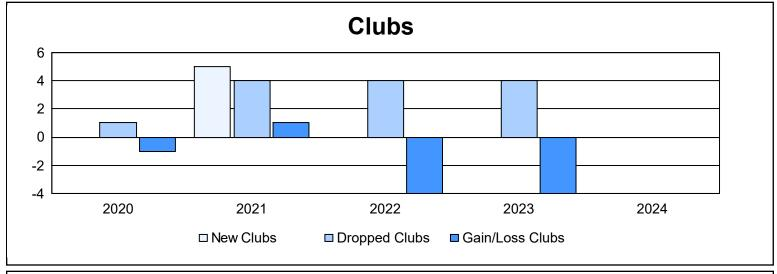
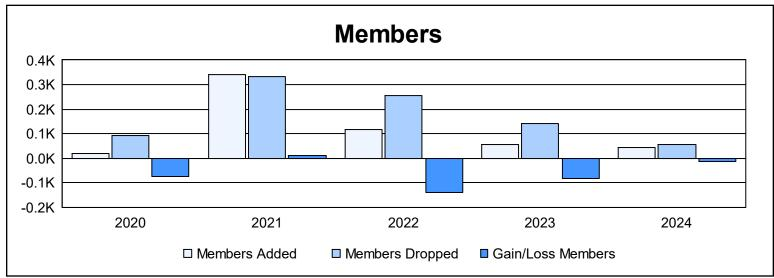
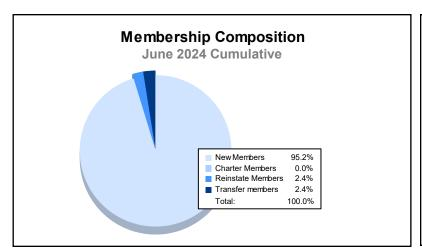
District S 1

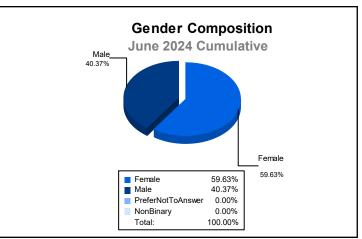
As of June 2024 Cumulative

Year	New Clubs	Dropped Clubs	Gain/ Loss Clubs	New Members	Charter Members	Reinstate Members	Transfer Members	Total Member Added	Total Members Dropped	Gain/ Loss Members
2019-2020	0	1	-1	9	0	4	5	18	92	-74
2020-2021	5	4	1	134	167	31	10	342	333	9
2021-2022	0	4	-4	53	23	37	4	117	257	-140
2022-2023	0	4	-4	36	2	18	1	57	140	-83
2023-2024	0	0	0	40	0	1	1	42	56	-14
Average	1	3	-2	54	38	18	4	115	176	-60









MBR0065 Page 2 of 2 11/12/2024 2:08:23PM