

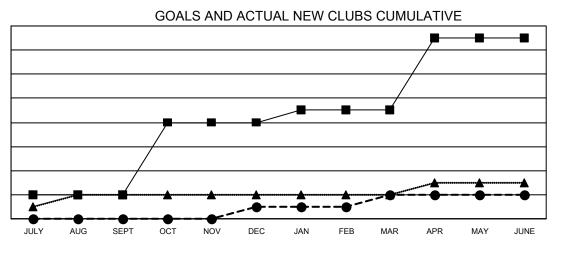
GAT MONTHLY MEMBERSHIP PROGRESS REPORT

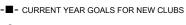
Multiple District 19

LOCATION: WASHINGTON

Results as of: 6/30/2022

Clubs				Members			
RESULTS FOR 2021-2022				RESULTS FOR 2021-2022			
QUARTER	NEW CLUB GOAL	NEW CLUBS	DROPPED CLUBS	QUARTER	MEMBER GROWTH NET GOAL	MEMBER GROWTH ACTUAL	DROPPED MEMBERS ACTUAL (including transfers)
JULY/AUG/SEPT	2	0	2	JULY/AUG/SE	PT 84	254	249
OCT/NOV/DEC	6	1	7	OCT/NOV/DEC	c 91	316	426
JAN/FEB/MAR	1	1	1	JAN/FEB/MAR	104	314	233
APR/MAY/JUNE	6	0	6	APR/MAY/JUN	IE 95	428	535

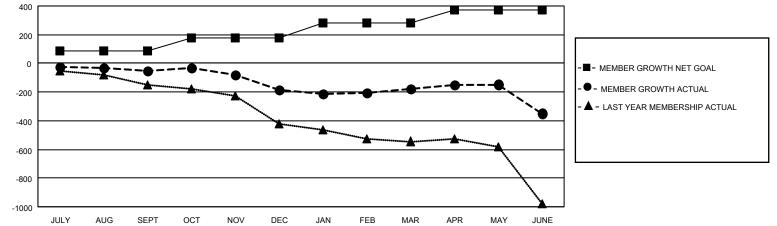




CURRENT YEAR ACTUAL NEW CLUBS

▲ - LAST YEAR ACTUAL NEW CLUBS





DROPPED CLUBS: 16		251 CLUBS OF 392 ADDED 1 OR MORE NEW MEMBERS	GENDER DISTRIBUTION		
		MORE NEW MEMBERS	MALE	5,685 (59.93%)	
			FEMALE	3,801 (40.07%)	
DROPPED MEMBERS			NON BINARY	0 (0.00%)	
DECEASED	182		PREFER NOT TO ANSWER	0 (0.00%)	
CLUB CANCELLED	119		TOTAL FAMILY UNIT MEMBERS	2,118	
OTHER	1,142	CLICK HERE FOR CUMULATIVE MEMBERSHIP DATA			
TOTAL	1,445		FAMILY MEMBERS PAYING HAL	F 1,080	